

Generation n

Events to engage the next generation

A practical guide for planning events to initiate and strengthen relationships with your clients' children


FOR FINANCIAL PROFESSIONAL USE ONLY. NOT FOR PUBLIC DISTRIBUTION AND NOT FOR USE BY RETAIL INVESTORS.

A thoughtful event strategy can bolster your efforts to retain wealth-transfer assets by engaging the family members of your existing clients.

Following are some sample events for engaging the family members of your existing clients and the specific goals they can help you achieve.*

GOAL	EVENT	FAMILY MEMBERS TO INVITE
Position yourself as a resource for building financial literacy	Present a virtual or in-person educational seminarMaking the most of employer-sponsored retirement savings plans	Recent college grads or those new to the workforce
Initiate personal relationships	Take the whole family to a minor league baseball game If you can, arrange for children to throw out the first pitch or run the bases.	Young(er) children and their parents
Create multiple trusted connections between whole families and your team	Arrange a volunteer painting or clean-up day Consider starting the day with a short presentation about preparing the next generation to manage family wealth	Everyone

*Check your firm's gifts and entertainment policy prior to scheduling events.



When it comes to events, the possibilities are nearly endless. You could implement any of the following ideas — or use them for inspiration to create your own.

Choose — or invent — a holiday for a gathering:

- Summer clambake or barbecue at a park
- Grandparents' Day multi-generation party
- Halloween Trunk or Treat party at your office where kids collect candy from decorated cars

Hire someone with specialized expertise and offer a unique experience:

- **Jewelry designer** for a theme party focused on turning inherited gems into new pieces
- Antique expert for your own version of Antiques Roadshow
- Palm reader for a fortune-telling party
- **Golf pro** for a weekly group golf class
- **Photographer** for professional family photos during a hayride or apple picking
- Wine expert for a global wine-tasting party



Organize tailgating at a college football game



Host your own golf tournament or plan a *Top Golf* event



Reserve multiple lanes at a bowling alley for a bowling party



Rent out a local art gallery for a cocktail party



Hire a food truck to come to your office or house for a dinner party

Add the education element

Most events can be structured to include some investment or financial education. For example, at a wine tasting, you could provide a market update on each country represented. Or you could make education the event focus.

Some examples:



Offer to host a family meeting at a restaurant and lead a discussion on:

- Defining the family's philanthropic purpose
- The power of compound interest

Rent out two theaters in a multi-plex, one for kids one for adults. Have food/ drinks in the lobby. Before the films start, present a mini educational seminar on:

- Budgeting 101: assets and liabilities
- How 529 plans work


Present an educational seminar to clients and their adult children at a museum while a docent takes the kids on a tour \bigcirc

Invite clients' children to shadow you at work to learn about financial services



Partner with a local specialist/ speaker to host an educational seminar on:

- Deciding which college is right for you
- Building your credit rating
- Negotiating with a car dealer
- "I do's and don'ts" of pre-nuptial agreements
- Opportunities and obstacles of crypto currencies
- Getting started in art collecting
- Planning a meaningful and memorable family vacation
- Spotting early signs of dementia
- Supporting aging parents



For additional educational event ideas by age cohort, please see Nuveen's family wealth curriculum.

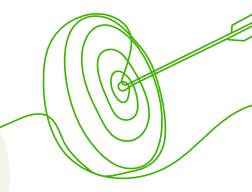
Be strategic

By looking at event planning through a strategic lens, you can not only forge new connections, but strengthen relationships on both sides of a wealth transition.

Following a few key steps can help you create events that will help you achieve your goals:

1 Articulate your goal

Before you start to plan an event, take a moment to think about what you want to accomplish for yourself and your team, e.g. position yourself as a resource for advancing financial literacy.

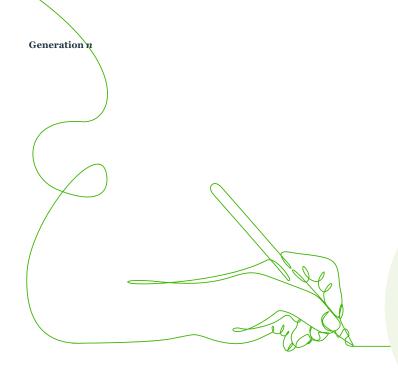


2 Identify your audience

Ask yourself which ages of children and what size group you would feel most comfortable engaging with, e.g. a large group of recent grads or 20-somethings who are new to the workforce.

3 Choose the event

Narrow in on an activity that you would enjoy and that will facilitate making meaningful connections with the people you most want to reach. You might also poll clients about which events they and their children would be most interested in.



Assess your resources

Consider how much time, effort and money you and your team can spend on event planning. Some types of events will require a larger investment than others to implement even once, let alone maintain over time.

5 Plan for what's next

Don't wait until after the event to think about how you'll follow up. Create a communications plan aimed at building on the initial interactions to develop ongoing relationships. The easiest plan to implement will align with your team's usual prospecting engagement model.

Implement effectively

No matter which event you choose, it's critical to execute it well. That means planning out what you'll do and when you'll do it.

SAMPLE EVENT Present an in-person educational seminar on making the most of an employer-sponsored retirement savings plan to recent grads and those new to the workforce

Below is an example timeline.

Before		
<mark>3 – 6 months</mark> before	Contact a retirement plan specialist to be the presenter and find an agreeable date Maximum number of attendees	
<mark>6 – 8 weeks</mark> before	Put together your invitation list, determine invitation format(s), RSVP deadline and whether invitees can bring a guest Start mentioning the event during regular meetings with clients and offer to send invitations directly to their kids via text or email	
4 – 6 weeks before	Create and send invitations to clients and/ or their kids. Include event description, date, time, venue name and address, as well as your contact information	
2 – 4 weeks before	Have a prep call with the retirement specialist to plan the presentation	
<mark>5 days</mark> before	Send a reminder email to all invitees	

Dur	ing		
Greet everyone	Aim to ensure each attendee has a conversation with at least one of your team members		
Collect contact information	Have a sign-up sheet to collect email addresses and/or mobile numbers		
Do a give-away	Give each attendee a book about retirement planning		
After			
The next day	Send a thank-you email to each attendee: include links to additional resources (preferably on your own website), let them know you plan to follow up, offer that in the meantime they can reach out with any questions		
1 – 2 weeks after	Add all attendees to your customer relationship management system as well as distribution lists for any appropriate mailings, such as your quarterly commentary or newsletter		

About Nuveen Advisor Education

Nuveen brings our financial professional partners — and their clients — an award-winning group of subject matter experts ready to share ideas, insights, and educational programs. Whether it's a focus on enhancing an advisor's practice, acquiring new clients or current, actionable market and asset class insights, Nuveen offers timely and relevant content and programs.

IMA STAR AWARDS WINNER OVERALL ADVISOR EDUCATION

We look forward to partnering with you.

To learn more about how to capture wealth-transfer assets, contact your Nuveen Advisor Consultant or call 800.221.9271.

This material is not intended to be a recommendation or investment advice, does not constitute a solicitation to buy, sell or hold a security or an investment strategy, and is not provided in a fiduciary capacity. The information provided does not take into account the specific objectives or circumstances of any particular investor, or suggest any specific course of action. Financial professionals should independently evaluate the risks associated with products or services and exercise independent judgment with respect to their clients. This material is for educational purposes. There is no guarantee that utilization of any of this content will result in increased business. Nuveen, LLC provides investment solutions through its investment specialists.

